Dear Valued Customer In order to protect your consumer rights, please ensure that at the time of purchase you fill out the provided warranty certificate, coupled with the retailer stamp so as to ensure valid warranty 親愛的顧客您好,為了保障您的權益,請您於購買時,立即請經銷商填寫購買日期並蓋店章,也請妥善保存 保固書,才能享有本公司之完整售後服務。

Product Name* (品名*)				
Serial number* (序號*)				
Date of purchase*	(AD)	(Year)	(Month)	(Date)
(購買日期*)	西元	年	月	日
Store of purchase (Off	icial stamp r	eguired) 經銷店章	[*(請務必蓋章保固	方為有效)

- . Warranty period begins on the date of purchase of brand new, unused products by first-end user
- Please retain receipt and warranty certificate as proof or purchase. If within, warranty period, the product is determined defective, please return to the original store of purchase
- for a replacement
- . For additional services, please email info@luxa2.com or contact one of our global offices, of which, details can be found on the previous page.
- 未蓋店章及未填上購買日期,則保固期限以產品序列號所查詢到的出貨日期開始計算。
- ●送修流程:聯絡原購買店家→退回不良品→店家維修→返修回顧客
- ●如需其他服務.請寄電子郵件至 info@luxa2.com信箱或直接聯繫LUXA2全球分公司暨辦事處. 詳情請治 LUXA2官網http://www.luxa2.com.tw/

#### **Tt Community Forum**

Our discussion forum has been created with the goal of bringing you closer to us, and us closer to you. It is here that we aim to showcase all our latest products and ideas, to seek your valuable opinion, and to ultimately deliver the perfect user experience for you and your lifestyle. By registering, you will be provided with all the latest news/events and promotions regarding LUXA2 as to ensure you never miss out on any important stuff!

Regular monthly giveaways provide a chance for you to win all sorts of exciting prizes.

- All you have to do is follow these simple steps:
- . Register an account for free here http://community.thermaltake.com/
- . Take a photo of your newly purchased LUXA2 product
- 3. Upload onto the relevant 'Owner's Club' category on the LUXA2 boards
- Each month, we will review all new uploads and the one that is deemed most creative to your lifestyle, will win the prize of the month.

We look forward to seeing you!



## ✓ Deutsch

#### Technische Daten

Eingang	DC5V1A
Ausgang	DC5V0.7-1A(IOS)/
	DC5V0.7-1A(Android)

### 

- Nicht willkürlich auseinandernehmen, fallen oder zu modifizieren
- Weder Wasser noch hoher Feuchtigkeit aussetzen.
- Keinen Hitzeguellen aussetzen
- Von Kindern fernhalten

丛繁體中文

- Nicht in der Nähe entflammbarer Gase verwenden

# N'utilisez pas en présence de gaz inflammable

■ 仕様

✓ Francais

# **レ日本語**

# 規格

輸入	DC5V1A
輸出	DC5V0.7-1A(IOS) /
	DC5V0.7-1A(Android)

## ▲警告:

- 請勿任意的拆解、摔落或改造本產品
- 請勿將移動電源暴露於潮濕的環境。
- 。 請读難火源和高溫環境。
- 請放置在兒童拿不到的地方。
- 請勿在可燃性氣體的環境下使用

# △ご注意:

- ドロップ分解等または試みまたは修理しないでく ださい自分で製品。

DC5V1A

DC5V0.7-1A(IOS) /

DC5V0.7-1A(Android)

- 水または高湿度への露出を避けてください。
- 熱源にさらさないでください。
- お子様の手の届かないところに置いてください。
- 可燃性ガスの等の近くでは使用しないでください。

# ∠ Русский

#### Технические характеристики

DC5V1A		Вход	DC5V1A
DC5V0.7-1A(IOS)/ DC5V0.7-1A(Android)		Выход	DC5V0.7-1A(IOS) / DC5V0.7-1A(Android)

### ∧ Avertissements:

Évitez l'exposition à l'eau ou à l'humidité

N'exposez pas à une source de chaleur.

- Tenez hors de portée des enfants

Caractéristiques

- Ne laissez pas tomber, dissimuler ou tenter ou de réparation le produit par vous-même
  - пролукт самостоятельно
    - Избегайте воздействия воды или высокой влажности

Не боосайте, не лукавить и не пытайтесь или ремонта

- Не подвергайте воздействию любого источника тепла
- Держите подальше от детей. Не используйте при напичии огнеопасного газа

-	
تيار مستمر 5فولت 1أمبير	الدخل
تيار مستمر 5فولت 0.7-1أمبير(IOS)	الخرج
تيار مستمر 5فولت 0.7-1أمبير(Android)	

من قبل نفسك.	-لا تسقط، راءى أو محاولة أو إصلاح المنتج
	-تجنب تعريضه للماء أو الرطوبة العالية.

- لا تعرضه لأي مصدر حرارة. - يُحفظ يعبدًا عن متناول الأطفال.
- -لا تستخدمه في وجود غاز قابل للاشتعال.

# ∠ Español

### Especificaciones:

Entrada	DC5V1A
Salida	DC5V0.7-1A(IOS)/
	DC5V0.7-1A(Android)

## ∧ Advertencias:

- No deie caer, ni intentar disimular o la reparación el producto por sí mismo
- Evite la exposición al agua o la humedad excesiva.
- No lo exponga a ninguna fuente de calor.
- Manténgalo fuera del alcance de los niños.
- No lo utilice en presencia de gases inflamables.

## ✓ Português

## Especificações

Entrada	DC5V1A
Saída	DC5V0.7-1A(IOS)/
	DC5V0.7-1A(Android)

#### ∧ Advertências:

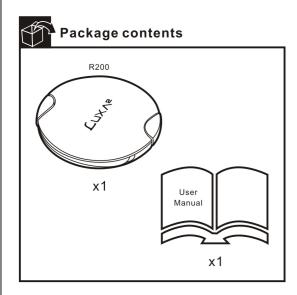
- Não deixe cair, ou tentar dissimular ou reparar produto por si mesmo.
- Evite a exposição à água ou alta umidade
- Não exponha a qualquer fonte de calor Manter fora do alcance das criancas
- Não utilizar na presença de gás inflamável

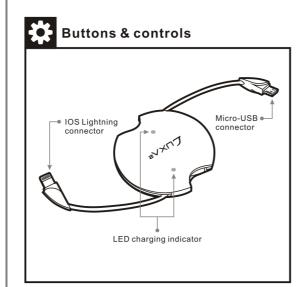


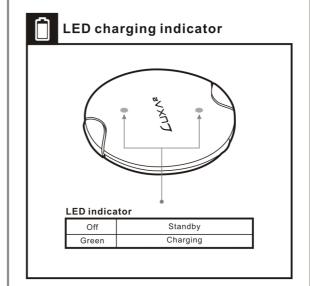
R200 **Dual Wireless Charging Receiver** for IOS / Android + Micro USB Compatible Devices

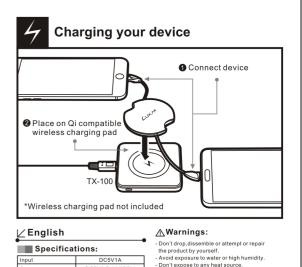
QUICK START GUIDE











- Keep out of reach of children.

- Don't use in the presence of flammable gas.

DC5V0.7-1A(IOS)/

DC5V0.7-1A(Android)

Output